

# Report on the 2019 Budget Estimates Process

Report No. 24, 56<sup>th</sup> Parliament
Committee of the Legislative Assembly
September 2019

#### **Committee of the Legislative Assembly**

Chair Hon Curtis Pitt MP, Speaker of the Legislative Assembly

Members Mr Jarrod Bleijie MP, Member for Kawana

Mr Don Brown MP, Member for Capalaba [Deputy Premier's nominee]

Hon Yvette D'Ath MP, Attorney-General, Minister for Justice and Leader

of the House

Mr Shane Knuth MP, Member for Hill

Mr Tim Mander MP, Deputy Leader of the Opposition

Mr Linus Power MP, Member for Logan [Premier's nominee]

Mr Pat Weir MP, Member for Condamine [Leader of the Opposition's

nominee]

Committee Secretariat Mr Neil Laurie, Clerk of the Parliament

Mr Michael Ries, Deputy Clerk

Ms Natasha Mitchenson, Assistant Committee Secretary

Ms Andrea Musch, Executive Secretary

Telephone +61 7 3553 6610

Email CLA@parliament.qld.gov.au

Committee Web Page www.parliament.qld.gov.au/CLA

Subscribe www.parliament.qld.gov.au/subscribe

# **Table of Contents**

1.	Committee of the Legislative Assembly	3
2.	Estimates Process	3
3.	Statistics	3
4.	Recommendation	. 4
Attac	hment A	. 5
Attac	hment R	10

#### 1. Committee of the Legislative Assembly

The Committee of the Legislative Assembly (CLA or the committee) is a statutory committee established under the *Parliament of Queensland Act 2001* (POQA).

Section 84 of the POQA provides that the committee's areas of responsibility are as follows:

(a) the ethical conduct of Members;

Note-

However, under section 104C(2), a complaint about a particular member not complying with the code of ethical conduct for members may be considered only by the Assembly or the Ethics Committee.

- (b) parliamentary powers, rights and immunities;
- (c) standing rules and orders about the conduct of business by, and the practices and procedures of, the Assembly and its committees;
- (d) any other matters for which the committee is given responsibility under the standing rules and orders;
- (e) any matter referred to the committee by the Speaker.

Standing Order 135A Role of the Committee of the Legislative Assembly provides:

The Committee of the Legislative Assembly shall:

- (a) monitor and review the business of the Legislative Assembly to aim for the effective and efficient discharge of business;
- (b) monitor and review the operation of committees, particularly the referral of Bills to committees, appropriate vary the time for committees to report on Bills or vary the committee responsible for a Bill.

Each year, portfolio committees consider the Appropriation Bills and the estimates for the portfolio committees' areas of responsibility. This report summarises the estimates process in 2019.

#### 2. Estimates Process

The examination of the Appropriation Bill 2019 and the Appropriation (Parliament) Bill 2019 (estimates) by the seven portfolio committees occurred between 23 July 2019 and 1 August 2019.

As in previous years, the estimates hearings were reported live by Parliamentary Reporting and Broadcasting Services staff, were broadcast and the transcripts were available progressively throughout each hearing day. A full transcript was available approximately two hours after the completion of a hearing.

#### 3. Statistics

A statistical breakdown of how hearing time was allocated across the seven portfolio committees in 2019, including graphical representations, is at **Attachment A** which shows:

- length of hearing,
- length of Government questioning,
- · length of non-Government questioning, and
- total number of Government and non-Government questions and to who questions were directed.

For comparison purposes a similar statistical breakdown of estimates processes from 2013 to 2018 is provided at **Attachment B**.

#### 4. Recommendation

That the committee's report be noted.

Hon Curtis Pitt MP

Speaker of the Legislative Assembly

Chair

September 2019

#### Attachment A

2019 ESTIMATES
23 July 2019 to 1 August 2019

	Economics and Governance Committee 23/07	State Development, Natural Resources and Agricultural Industry Committee	Health, Communities, Disability Services and Domestic and Family Violence Prevention Committee	Legal Affairs and Community Safety Committee 26/07	Transport and Public Works Committee 30/07	Innovation, Tourism Development and Environment Committee 31/07	Education, Employment and Small Business Committee 01/08
Length of committee	608 minutes	514 minutes	448 minutes	570 minutes	442 minutes	361 minutes	448 minutes
	(10.14 hours)	(8.56 hours)	(7.46 hours)	(9.50 hours)	(7.37 hours)	(6.01 hours)	(7.46 hours)
Length of govt	250 minutes	183 minutes	148 minutes	193 minutes	143 minutes	139 minutes	151 minutes
questioning	(4.16 hours)	(3.05 hours)	(2.47 hours)	(3.22 hours)	(2.39 hours)	(2.31 hours)	(2.52 hours)
Length of non-govt	305 minutes	301 minutes	247 minutes	317 minutes	251 minutes	152 minutes	245 minutes
questioning	(5.09 hours)	(5.03 hours)	(4.11 hours)	(5.29 hours)	(4.19 hours)	(2.54 hours)	(4.08 hours)
Total No. of questions	195	160	143	182	126	141	162
Government:			17.00016-				
Total No. of govt questions	70	43	39	50	40	43	51

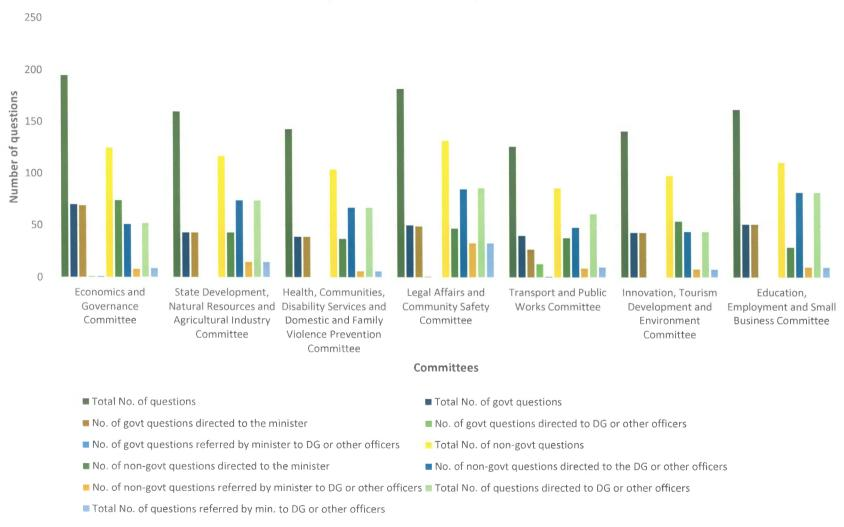
	Economics and Governance Committee 23/07	State Development, Natural Resources and Agricultural Industry Committee	Health, Communities, Disability Services and Domestic and Family Violence Prevention Committee	Legal Affairs and Community Safety Committee 26/07	Transport and Public Works Committee 30/07	Innovation, Tourism Development and Environment Committee 31/07	Education, Employment and Small Business Committee 01/08
No. of govt questions directed to the minister	69	43	39	49	27	43	51
No. of govt questions directed to DG or other officers	1	0	0	1	13	0	0
No. of govt questions referred by minister to DG or other officers	1	0	0	0	1	0	0
Non-Government:							
Total No. of non-govt questions	125	117	104	132	86	98	111
No. of non-govt questions directed to the minister	74	43	37	47	38	54	29
No. of non-govt questions <u>directed</u> to the DG or other officers	51	74	67	85	48	44	82

	Economics and Governance Committee 23/07	State Development, Natural Resources and Agricultural Industry Committee 24/07	Health, Communities, Disability Services and Domestic and Family Violence Prevention Committee	Legal Affairs and Community Safety Committee 26/07	Transport and Public Works Committee 30/07	Innovation, Tourism Development and Environment Committee 31/07	Education, Employment and Small Business Committee 01/08
No. of non-govt questions <u>referred</u> by minister to DG or other officers	8	15	6	33	9	8	10
DG & other officers:							
Total No. of questions directed to DG or other officers	52	74	67	86	61	44	82
Total No. of questions referred by min. to DG or other officers	9	15	6	33	10	8	10
% of total questions to minister	73%	54%	53%	53%	52%	69%	49%
% of total questions directed to DG or other officers	27%	46%	47%	47%	48%	31%	51%

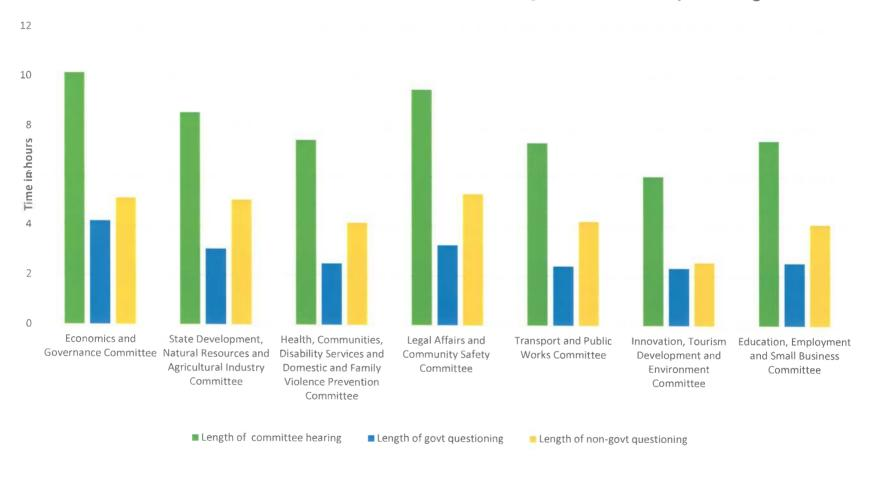
Note 1: Questions referred to the Assistant Minister are included in questions referred to Directors-General or other officers

For the purposes of these statistics, a question is considered to be the first time a member asks a question raising a substantive issue and seeks information in relation to that issue. If the member then asks for clarification, or tries to elicit a further/different response from the minister or officer on the same substantive issue, it is not counted as a separate question. 'Questions referred to DG or other officer' include questions either directly referred by the minister, in whole or in part, or instances in which the DG or other officer substantially adds to the answer provided by the minister.

#### Committees Estimates Hearings 2019 - To whom questions were directed or referred



#### Committees Estimates Hearings 2019 - Length of hearing and allocation of questioning



#### Attachment B

#### **2013 ESTIMATES**

	CLA	Finance and Administration Committee	State Development, Infrastructure and Industry	Legal Affairs and Community Safety	Agriculture, Resources and Environment	Education and Innovation	Health and Community Services	Transport, Housing and Local Government
Length of committee	60 minutes (1 hour)	367 minutes (6.11 hours)	508 minutes (8.46 hours)	601 minutes (10.01 hours)	528 minutes (8.8 hours)	513 minutes (8.55 hours)	602 minutes (10.03 hours)	459 minutes (7.65 hours)
Length of govt questioning	26 minutes	152 minutes (2.53 hours)	195 minutes (3.25 hours)	243 minutes (4.05 hours)	229 minutes (3.82 hours)	229 minutes (3.82 hours)	214 minutes (3.57 hours)	202 minutes (3.37 hours)
Length of non- govt questioning	32 minutes	187 minutes (3.11 hours)	287 minutes (4.78 hours)	331 minutes (5.52 hours)	257 minutes (4.28 hours)	264 minutes (4.4 hours)	347 minutes (5.78 hours)	226 minutes (3.77 hours)
Total No. of questions	15	76	115	168	97	134	113	133
Government:					1			

	CLA	Finance and Administration Committee	State Development, Infrastructure and Industry	Legal Affairs and Community Safety	Agriculture, Resources and Environment	Education and Innovation	Health and Community Services	Transport, Housing and Local Government
Total No. of	-							
govt questions	9	32	53	67	50	53	45	72
No. of govt questions directed to the minister (or CLA members)	3	27	53	63	50	53	44	67
No. of govt questions directed to DG or other officers	3	5	Nil	4	Nil	Nil	1	5
No. of govt questions referred by minister (or CLA member) to DG or other officers	3	Nil	1	2	Nil	2	7	Nil
Non-government:				1				
Total No. of non-govt questions	6	44	62	101	47	81	68	61

	CLA	Finance and Administration Committee	State Development, Infrastructure and Industry	Legal Affairs and Community Safety	Agriculture, Resources and Environment	Education and Innovation	Health and Community Services	Transport, Housing and Local Government
No. of non-govt questions directed to the minister (or CLA members)	3	34	58	49	39	65	52	50
No. of non-govt questions directed to the DG or other officers	2	10	4	52	8	16	16	11
No. of non-govt questions referred by minister to DG or other officers	2	3	10	12	2	27	11	8
DG & other office	ers:		<del></del>				.1.	
Total No. of questions <u>directed</u> to DG or other officers	5	15	4	56	8	16	17	16

	CLA	Finance and Administration Committee	State Development, Infrastructure and Industry	Legal Affairs and Community Safety	Agriculture, Resources and Environment	Education and Innovation	Health and Community Services	Transport, Housing and Local Government
Total No. of questions referred by min. (or CLA members) to DG or other officers	4	3	11	14	2	29	18	8
% of total questions to minister	60%	80.3%	96.5%	66.7%	91.7%	88.!5	85%	88%
% of total questions directed to DG or other officers	40%	19.7%	3.5	33.3%	8.3%	11.9%	15%	12%

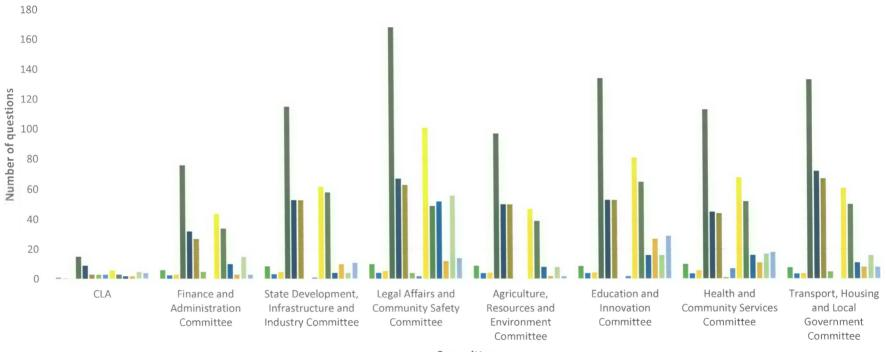
Note 1: CLA statistics do not differentiate between questions answered by Madam Speaker as Chair of the CLA and questions answered in whole or in part by other government members of the CLA.

Note 2: Questions referred to Assistance Ministers are included in questions referred to Directors-General or other officers

For the purposes of these statistics, a question is considered to be the first time a member asks a question raising a substantive issue and seeks information in relation to that issue. If the member then asks for clarification, or tries to elicit a further/different response from the minister or officer on the same substantive issue, it is not counted as a separate question.

'Questions referred to DG or other officer' include questions either directly referred by the minister, in whole or in part, or instances in which the DG or other officer substantially adds to the answer provided by the minister.



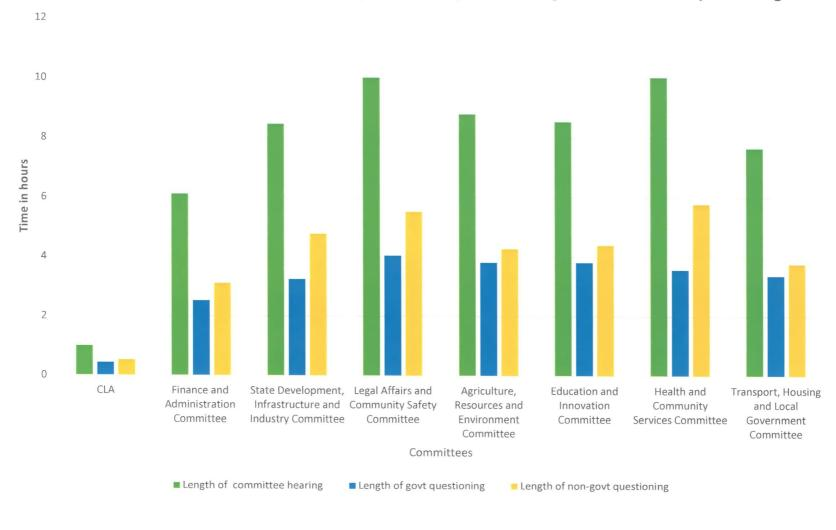


#### Committees

- Length of committee hearing
- Length of non-govt questioning
- Total No. of govt questions
- No. of govt questions directed to DG or other officers
- Total No. of non-govt questions
- No. of non-govt questions directed to the DG or other officers
- Total No. of questions directed to DG or other officers

- Length of govt questioning
- Total No. of questions
- No. of govt questions directed to the minister
- No. of govt questions referred by minister to DG or other officers
- No. of non-govt questions directed to the minister
- No. of non-govt questions referred by minister to DG or other officers
- Total No. of questions referred by min. to DG or other officers

## Committees Estimates Hearings 2013 - Length of hearing and allocation of questioning



#### **2014 ESTIMATES**

	CLA	Finance and Administration Committee	State Development, Infrastructure and Industry	Legal Affairs and Community Safety	Agriculture, Resources and Environment	Education and Innovation	Health and Community Services	Transport, Housing and Local Government
Length of committee	1 hr 3 mins	15/7 = 5 hrs 47 mins 17/7 = 5 hrs 54 mins	15/7 = 6 hrs 3 mins 17/7 = 6 hrs 11 mins	15/7 = 6 hrs 30 mins 17/7= 6 hrs 22 mins	15/7 = 6 hrs 5 mins 17/7 = 6 hrs 10 mins	15/7 = 5 hrs 55 mins 17/7 = 6 hrs 2 mins	15/7 = 6 hrs 1 min 17/7 = 6 hrs 4 mins	15/7 = 6 hrs 17/7 = 5 hrs 58
Totals		11 hrs 41 mins	12 hrs 14 mins	12 hrs 52 mins	12 hrs 15 mins	11 hrs 57 mins	12 hrs 5 mins	11 hrs 58 mins
Length of govt questioning	26 mins	15/7 = 2 hrs 53 mins 17/7 = 2 hrs 33 mins	15/7 = 2 hrs 42 mins 17/7 = 2 hrs 36 mins	15/7 = 3 hrs 53 mins 17/7 = 2 hrs 57	15/7 = 3hrs 59 mins 17/7= 3 hrs 02 mins	15/7 = 2 hrs 42 17/7 = 2 hrs 47	15/7 = 2hrs 26 mins 17/7 = 2 hrs 23 mins	15/7 = 2 hrs 28 mins 17/7 = 2 hrs 35 mins
Totals		5 hrs 26 mins	5 hrs 18 mins	6 hrs 50	7hrs 1 min	5 hrs 29	4 hrs 49 mins	5 hrs 3 mins

	CLA	Finance and Administration Committee	State Development, Infrastructure and Industry	Legal Affairs and Community Safety	Agriculture, Resources and Environment	Education and Innovation	Health and Community Services	Transport, Housing and Local Government
length of non- govt questioning	33 mins	15/7 = 2 hrs 28 mins 17/7 = 2 hrs 35 mins0.55	15/7 = 2 hrs 58 mins 17/7 = 3 hrs 13 mins	15/7 = 2 hr 10 mins 17/7 = 2 hrs 59 mins	15/7 = 1 hr 57 mins 17/7= 2 hrs 50 mins	15/7 = 2 hrs 59 mins 17/7 = 2 hrs 55 mins	15/7 = 3 hrs 17 mins 17/7 = 3 hrs 1 mins	15/7 = 2 hrs 58 mins 17/7 = 2 hrs 54 mins
Totals		5 hrs 3 mins	5 hrs 11 mins	5 hrs 9 mins	4 hrs 47 mins	5 hrs 54 mins	6 hrs 18 mins	5 hrs 52 mins
Total no. of questions	15	15/7 = 53 17/7 = 54	15/7 = 99 17/7 = 104	15/7= 97 17/7 =52	15/7 = 90 17/7 = 65	15/7 = 78 17/7 = 74	15/7 = 85 17/7 = 68	15/7 = 92 17/7 = 112
Totals		107	203	149	155	152	153	204
Government:	1	<u> </u>						
Total No. of govt questions	9	15/7 = 21 17/7 = 25	15/7 = 30 17/7 = 41	15/7 = 58 17/7/ =23	15/7 = 55 17/7= 32	15/7 = 34 17/7 = 33	15/7 = 45 17/7 = 27	15/7 = 42 17/7 = 60
Totals		46	71	81	87	67	72	102

	CLA	Finance and Administration Committee	State Development, Infrastructure and Industry	Legal Affairs and Community Safety	Agriculture, Resources and Environment	Education and Innovation	Health and Community Services	Transport, Housing and Local Government
No. of govt questions directed to the minister (or CLA members) *	9	15/7 = 21 17/7 = 22	15/7 = 30 17/7 = 38	15/7 = 52 17/7 = 19	15/7 = 55 17/7 = 32	15/7 = 34 17/7 = 33	15/7 = 44 17/7 = 27	15/7 = 42 17/7 = 60
Totals		43	68	71	87	67	71	102
No. of govt questions directed to DG or other officers	0	15/7 = 0 17/7 = 3	15/7 = 0 17/7 = 3	15/7 = 6 17/7 = 4	15/7 = 0 17/7 = 0	15/7 = 0 17/7 = 0	15/7 = 1 17/7 = 0	15/7 = 0 17/7 = 0
Totals		3	3	10	0	0	1	0
No. of govt questions referred by minister (or CLA member) to DG or other officers	5	15/7 = 0 17/7 = 12	15/7 = 18 17/7 = 2	15/7 = 2 17/7 = 11	15/7 = 1 17/7 = 3	15/7 = 13 17/7 = 11	15/7 = 26 17/7 = 3	15/7 = 8 17/7 = 1
Totals		12	20	13	4	24	29	9

	CLA	Finance and Administration Committee	State Development, Infrastructure and Industry	Legal Affairs and Community Safety	Agriculture, Resources and Environment	Education and Innovation	Health and Community Services	Transport, Housing and Local Government
Non-government								
Total No. of non-govt questions	6	15/7 = 32 17/7 = 29	15/7 = 69 17/7 = 63	15/7 = 39 17/7 = 29	15/7 = 35 17/7 = 33	15/7 = 44 17/7 = 41	15/7 = 40 17/7 = 41	15/7 = 50 17/7 = 52
Totals		61	132	68	68	85	81	102
No. of non-govt questions directed to the minister (or CLA members) *	4	15/7 = 18 17/7 = 19	15/7 = 61 17/7 = 54	15/7 = 18 17/7 = 20	15/7 = 33 17/7 = 32	15/7 = 35 17/7 = 38	15/7 = 27 17/7 = 37	15/7 = 39 17/7 = 43
Totals		37	115	38	65	73	64	82
No. of non-govt questions <u>directed</u> to the DG or other officers **	2	15/7 = 14 17/7 = 10	15/7 = 8 17/7 = 9	15/7 = 21 17/7 = 9	15/7 = 2 17/7 = 1	15/7 = 9 17/7 = 3	15/7 = 13 17/7 = 4	15/7 = 11 17/7 = 9
Totals		24	17	30	3	12	17	20

	CLA	Finance and Administration Committee	State Development, Infrastructure and Industry	Legal Affairs and Community Safety	Agriculture, Resources and Environment	Education and Innovation	Health and Community Services	Transport, Housing and Local Government
No. of non-govt questions referred by minister to DG or other officers	4	15/7 = 0 17/7 = 6	15/7 = 5 17/7 = 12	15/7 = 1 17/7 = 14	15/7 = 3 17/7 = 1	15/7 = 18 17/7 = 26	15/7 = 7 17/7 = 15	15/7 = 4 17/7 = 5
Totals		6	17	15	4	44	22	9
DG &other office	rs:							
Total No. of questions directed to DG or other officers	2	15/7 = 14 17/7 = 13	15/7 = 8 17/7 =12	15/7 = 27 17/7/= 13	15/7 = 2 17/7 = 1	15/7 = 9 17/7 = 3	15/7 = 14 17/7 = 4	15/7 = 11 17/7 = 9
Totals		27	20	40	3	12	18	20

	CLA	Finance and Administration Committee	State Development, Infrastructure and Industry	Legal Affairs and Community Safety	Agriculture, Resources and Environment	Education and Innovation	Health and Community Services	Transport, Housing and Local Government
Total No. of questions referred by min. (or CLA members) to DG or other officers		15/7 = 0 17/7 = 18	15/7 = 23 17/7 = 14	15/7 = 3 17/7 = 25	15/7 = 4 17/7 = 4	15/7 =31 17/7 =37	15/7 = 33 17/7 = 18	15/7 =12 17/7 = 6
Totals		18	37	28	8	68	51	18
% of total questions to minister	86.7%	15/7 = 73.6% 17/7 = 75.9%	15/7 = 91.9% 17/7 = 88.5%	15/7 = 72.2% 17/7 = 75%	15/7 = 97.8% 17/7 = 98.5%	15/7 = 88.5% 17/7 = 95.9%	15/7 = 83.5% 17/7 = 94.1%	15/7 = 88% 17/7 = 92%
% of total questions directed to DG or other officers	13.3%	15/7 = 26.4% 17/7 = 24.1%	15/7 = 8.1% 17/7 = 11.5%	15/7 = 27.8% 17/7 = 25%	15/7 = 2.2% 17/7/= 1.5%	15/7 = 11.5% 17/7 = 4.1%	15/7 = 16.5% 17/7 = 5.9%	15/7 = 12% 17/7 = 8%

Note 1: CLA statistics do not differentiate between questions answered by Madam Speaker as Chair of the CLA and questions answered in whole or in part by other government members of the CLA.

Note 2: Questions referred to Assistance Ministers are included in questions referred to Directors-General or other officers

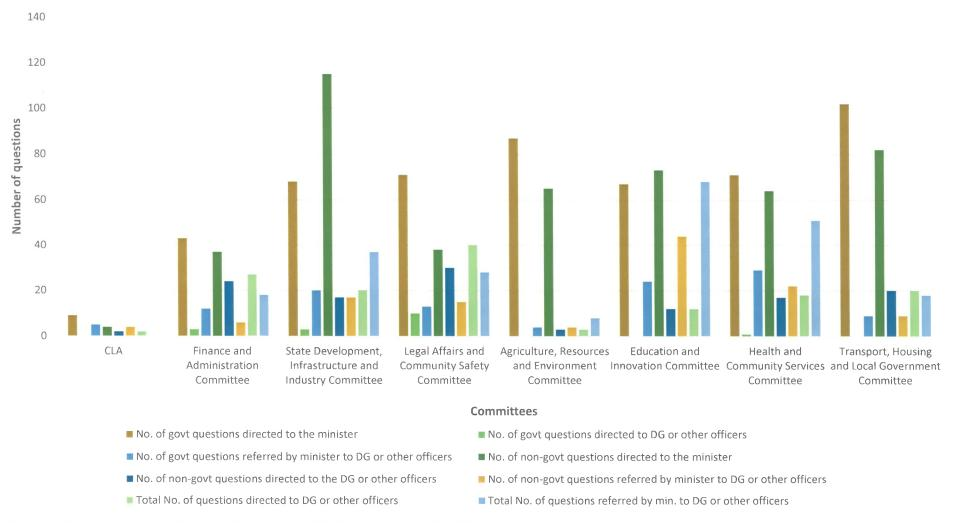
For the purposes of these statistics, a question is considered to be the first time a member asks a question raising a substantive issue and seeks information in relation to that issue. If the member then asks for clarification, or tries to elicit a further/different response from the minister or officer on the same substantive issue, it is not counted as a separate question.

Questions referred to DG or other officer' include questions either directly referred by the minister, in whole or in part, or instances in which the DG or other officer substantially adds to the answer provided by the minister.

Percentage for questions to minister is calculated by adding up the column marked with an \* and dividing with the total number of questions.

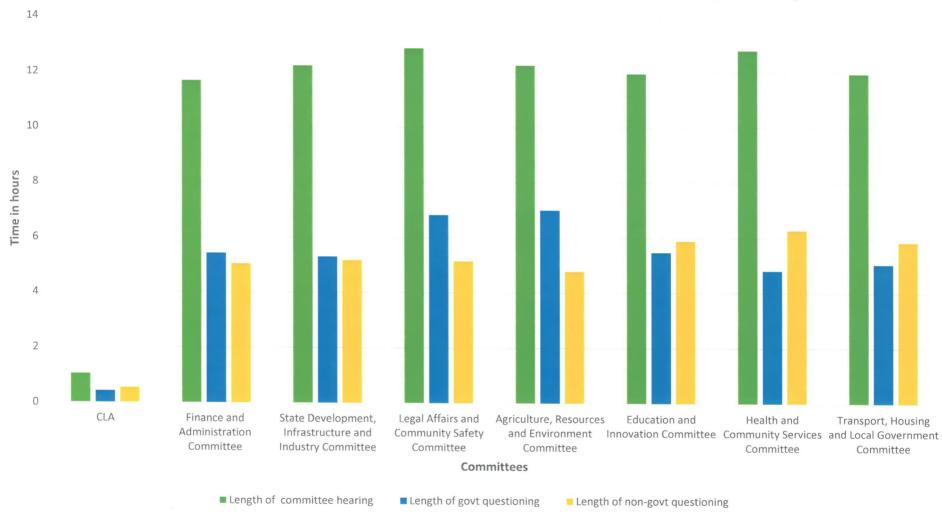
Percentage for questions to director-general is calculated by adding up the column marked with an \*\* and dividing with the total number of questions.

#### Committee Estimates Hearings 2014 - To whom questions were directed or referred



<sup>\*</sup>As 2014 Estimates hearings ran over more than one day, this chart shows an average figure of both days

## Committee Estimates Hearings 2014 - Length of hearing and allocation of questioning



As 2014 Estimates hearings ran over more than one day, this chart shows an average figure of both days

#### **2015 ESTIMATES**

	Finance and Administration Committee	Infrastructure, Planning and Natural Resources Committee	Legal Affairs and Community Safety Committee	Agriculture and Environment Committee	Education, Tourism and Small Business Committee	Health and Ambulance Services Committee	Communities, Disability Services and Domestic and Family Violence Prevention Committee	Utilities, Science and Innovation Committee
Length of committee	525 minutes (8.75 hours)	508 minutes (8.47 hours)	484 minutes (8.07 hours)	454 minutes (7.57 hours)	408 minutes (6.8 hours)	356 minutes (5.93 hours)	365 minutes (6.08 hours)	428 minutes (7.13 hours)
Length of govt questioning	220 minutes (3.67 hours)	186 minutes (3.1 hours)	193 minutes (3.22 hours)	168 minutes (2.8 hours)	183 minutes (3.05 hours)	132 minutes (2.2 hours)	135 minutes (2.25 hours)	169 minutes (2.82 hours)
Length of non-govt questioning	277 minutes (4.62 hours)	304 minutes (5.07 hours)	240 minutes (4 hours)	261 minutes (4.35 hours)	202 minutes (3.37 hours)	200 minutes (3.33 hours)	204 minutes (3.4 hours)	236 minutes (3.93 hours)
Total No. of questions	132	147	132	143	115	89	95	140
Government:	1	1	1		1		1	
Total No. of govt questions	58	51	48	56	48	40	36	52

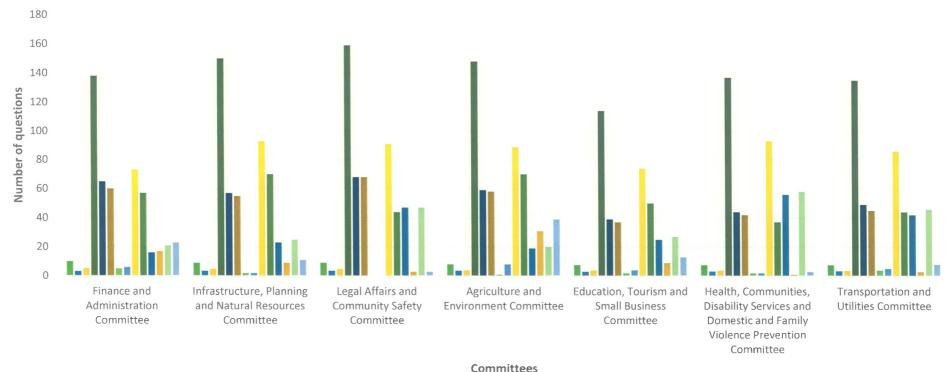
	Finance and Administration Committee	Infrastructure, Planning and Natural Resources Committee	Legal Affairs and Community Safety Committee	Agriculture and Environment Committee	Education, Tourism and Small Business Committee	Health and Ambulance Services Committee	Communities, Disability Services and Domestic and Family Violence Prevention Committee	Utilities, Science and Innovation Committee
No. of govt questions directed to the minister	58	51	41	56	48	40	36	50
No. of govt questions directed to DG or other officers	0	0	7	0	0	0	0	2
No. of govt questions referred by minister to DG or other officers	3	0	1	2	5	0	0	1
Non-government:					-,			
Total No. of non-govt questions	74	96	84	87	67	49	59	88
No. of non-govt questions directed to the minister	58	80	54	78	61	8	55	61
No. of non-govt questions directed to the DG or other officers	16	16	30	9	6	41	4	27

	Finance and Administration Committee	Infrastructure, Planning and Natural Resources Committee	Legal Affairs and Community Safety Committee	Agriculture and Environment Committee	Education, Tourism and Small Business Committee	Health and Ambulance Services Committee	Communities, Disability Services and Domestic and Family Violence Prevention Committee	Utilities, Science and Innovation Committee
No. of non-govt questions referred by minister to DG or other officers	13	14	9	26	12	0	8	13
DG & other officers:								
Total No. of questions directed to DG or other officers	16	16	37	9	6	41	4	29
Total No. of questions referred by min. to DG or other officers	16	14	10	28	17	0	8	14
% of total questions to minister	87.88%	89.12%	71.97%	93.70%	94.78%	53.93%	95.79%	79.29%
% of total questions directed to DG or other officers	12.12%	10.88%	28.03%	6.30%	5.22%	46.07%	4.21%	20.71%

Note 1: Questions referred to the Assistant Minister are included in questions referred to Directors-General or other officers

For the purposes of these statistics, a question is considered to be the first time a member asks a question raising a substantive issue and seeks information in relation to that issue. If the member then asks for clarification, or tries to elicit a further/different response from the minister or officer on the same substantive issue, it is not counted as a separate question. `Questions referred to DG or other officer' include questions either directly referred by the minister, in whole or in part, or instances in which the DG or other officer substantially adds to the answer provided by the minister.

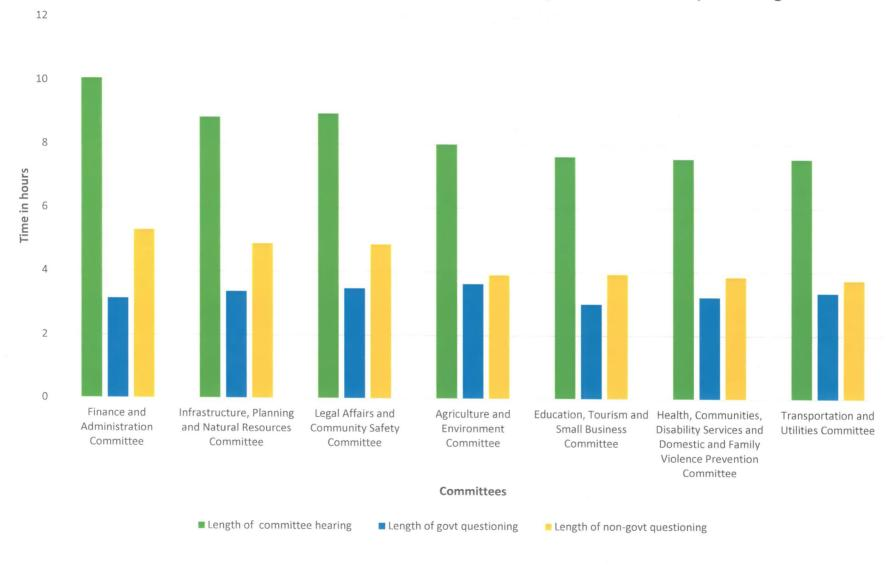
#### Committees Estimates Hearings 2016 - To whom questions were directed or referred



- Length of committee hearing
- Length of non-govt questioning
- Total No. of govt questions
- No. of govt questions directed to DG or other officers
- Total No. of non-govt questions
- No. of non-govt questions directed to the DG or other officers
- Total No. of questions directed to DG or other officers

- Length of govt questioning
- Total No. of questions
- No. of govt questions directed to the minister
- No. of govt questions referred by minister to DG or other officers
- No. of non-govt questions directed to the minister
- No. of non-govt questions referred by minister to DG or other officers
- Total No. of questions referred by min. to DG or other officers

# Committees Estimates Hearings 2016 - Length of hearing and allocation of questioning



#### **2017 ESTIMATES**

	Finance and Administration Committee	Infrastructure, Planning and Natural Resources Committee	Legal Affairs and Community Safety Committee	Agriculture and Environment Committee	Education, Tourism, Innovation and Small Business Committee	Health, Communities, Disability Services and Domestic and Family Violence Prevention Committee	Transportation and Utilities Committee
Length of	620 minutes	567 minutes	543 minutes	482 minutes	542 minutes	438 minutes	434 minutes
committee	(10.34 hours)	(9.45 hours)	(9.05 hours)	(8.04 hours)	(9.04 hours)	(7.3 hours)	(7.23 hours)
Length of govt	259 minutes	208 minutes	240 minutes	193 minutes	193 minutes	190 minutes	155 minutes
questioning	(4.11 hours)	(3.46 hours)	(4.0 hours)	(3.22 hours)	(3.21 hours)	(3.16 hours)	(2.59 hours)
	44%	40%	49%	44%	41%	48%	43%
Length of non-govt	329 minutes	310 minutes	254 minutes	248 minutes	274 minutes	203 minutes	208 minutes
questioning	(5.48 hours)	(5.16 hours)	(4.23 hours)	(4.14 hours)	(4.56 hours)	(3.39 hours)	(3.46 hours)
	56%	60%	51%	56%	59%	52%	57%
<b>Total No. of</b> questions	137	156	117	135	148	131	104
Government:					Lana, 1999, gar-1, 1		
Total No. of							
govt questions	56	61	52	53	60	41	43

No. of govt questions directed to the minister	52	53	49	50	51	38	36
No. of govt questions <u>directed</u> to DG or other officers	4	8	3	3	9	3	7
No. of govt questions <u>referred</u> by minister to DG or other officers	6	0	3	2	5	0	3
Non-government:							
Total No. of non-govt questions	81	95	65	82	88	90	61
No. of non-govt questions directed to the minister	63	65	41	73	43	36	42
No. of non-govt questions <u>directed</u> to the DG or other officers	18	30	24	9	45	54	19
No. of non-govt questions referred by minister to DG or other officers	26	9	7	18	11	7	9

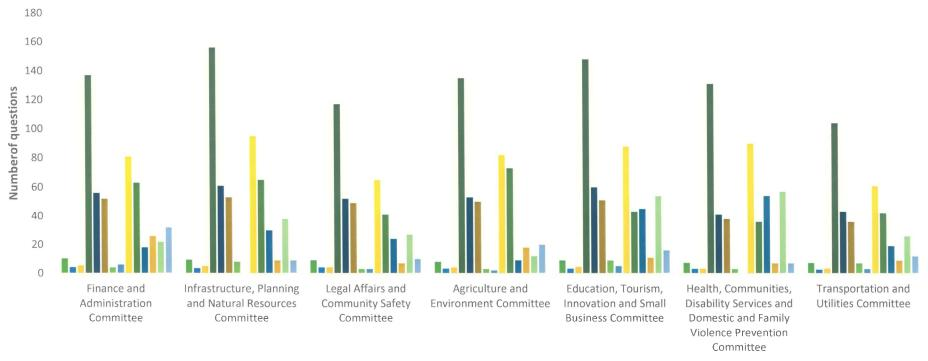
Total No. of questions <u>directed</u>							
to DG or other officers	22	38	27	12	54	57	26
Total No. of questions <u>referred</u> by min. to DG or other officers	32	9	10	20	16	7	12
% of total questions to minister	84%	76%	77%	91%	64%	56%	75%
% of total questions directed to DG or other officers	16%	24%	23%	9%	36%	44%	25%

Note 1: Questions referred to the Assistant Minister are included in questions referred to Directors-General or other officers

For the purposes of these statistics, a question is considered to be the first time a member asks a question raising a substantive issue and seeks information in relation to that issue. If the member then asks for clarification, or tries to elicit a further/different response from the minister or officer on the same substantive issue, it is not counted as a separate question.

<sup>&#</sup>x27;Questions referred to DG or other officer' include questions either directly referred by the minister, in whole or in part, or instances in which the DG or other officer substantially adds to the answer provided by the minister.

#### Committees Estimates Hearings 2017 - To whom questions were directed or referred

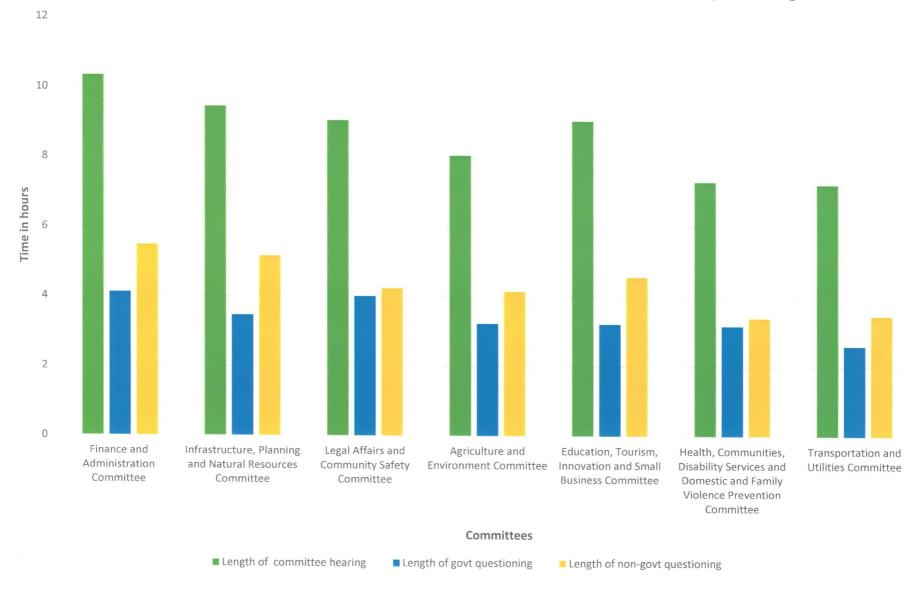


#### Committees

- Length of committee hearing
- Length of non-govt questioning
- Total No. of govt questions
- No. of govt questions directed to DG or other officers
- Total No. of non-govt questions
- No. of non-govt questions directed to the DG or other officers
- Total No. of questions directed to DG or other officers

- Length of govt questioning
- Total No. of questions
- No. of govt questions directed to the minister
- No. of govt questions referred by minister to DG or other officers
- No. of non-govt questions directed to the minister
- No. of non-govt questions referred by minister to DG or other officers
- Total No. of guestions referred by min. to DG or other officers

# Committees Estimates Hearings 2017 - Length of hearing and allocation of questioning



#### **2018 ESTIMATES**

	Economics and Governance Committee	State Development, Natural Resources and Agricultural Industry Committee	Legal Affairs and Community Safety Committee	Transport and Public Works Committee	Health, Communities, Disability Services and Domestic and Family Violence Prevention Committee	Innovation, Tourism Development and Environment Committee	Education, Employment and Small Business Committee
Length of committee	573 minutes	447 minutes	505 minutes	440 minutes	449 minutes	363 minutes	421 minutes
	(9.55 hours)	(7.45 hours)	(8.42 hours)	(7.33 hours)	(7.49 hours)	(6.05 hours)	(7.01 hours)
Length of govt	242 minutes	186 minutes	185 minutes	186 minutes	194 minutes	147 minutes	145 minutes
questioning	(4.04 hours)	(3.10 hours)	(3.09 hours)	(3.10 hours)	(3.24 hours)	(2.45 hours)	(2.41 hours)
Length of non-govt	315 minutes	212 minutes	269 minutes	241 minutes	240 minutes	149 minutes	208 minutes
questioning	(5.25 hours)	(3.54 hours)	(4.49 hours)	(4.01 hours)	(4.00 hours)	(2.49 hours)	(3.47 hours)
Total No. of questions	166	109	118	127	117	114	139
Government:							
Total No. of govt questions	63	48	42	48	38	49	44
No. of govt questions directed to the minister	62	48	40	41	38	49	44

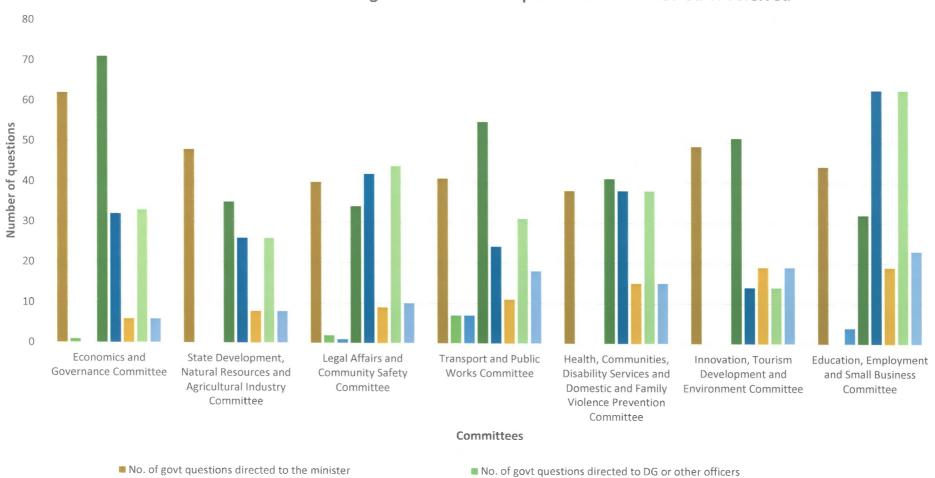
	Economics and Governance Committee	State Development, Natural Resources and Agricultural Industry Committee	Legal Affairs and Community Safety Committee	Transport and Public Works Committee	Health, Communities, Disability Services and Domestic and Family Violence Prevention Committee	Innovation, Tourism Development and Environment Committee	Education, Employment and Small Business Committee
No. of govt questions directed to DG or other officers	1	0	2	7	0	0	0
No. of govt questions referred by minister to DG or other officers	0	0	1	7	0	0	4
Non-government:					1		
Total No. of non-govt questions	103	61	76	79	79	65	95
No. of non-govt questions directed to the minister	71	35	34	55	41	51	32
No. of non-govt questions <u>directed</u> to the DG or other officers	32	26	42	24	38	14	63

	Economics and Governance Committee	State Development, Natural Resources and Agricultural Industry Committee	Legal Affairs and Community Safety Committee	Transport and Public Works Committee	Health, Communities, Disability Services and Domestic and Family Violence Prevention Committee	Innovation, Tourism Development and Environment Committee	Education, Employment and Small Business Committee
No. of non-govt questions <u>referred</u> by minister to DG or other officers	6	8	9	11	15	19	19
DG & other officers:					***************************************	<u> </u>	27 27/4/
Total No. of questions directed to DG or other officers	33	26	44	31	38	14	63
Total No. of questions referred by min. to DG or other officers	6	8	10	18	15	19	23
% of total questions to minister	80%	76%	63%	76%	68%	88%	55%
% of total questions directed to DG or other officers	20%	24%	37%	24%	32%	12%	45%

Note 1: Questions referred to the Assistant Minister are included in questions referred to Directors-General or other officers

For the purposes of these statistics, a question is considered to be the first time a member asks a question raising a substantive issue and seeks information in relation to that issue. If the member then asks for clarification, or tries to elicit a further/different response from the minister or officer on the same substantive issue, it is not counted as a separate question. 'Questions referred to DG or other officer' include questions either directly referred by the minister, in whole or in part, or instances in which the DG or other officer substantially adds to the answer provided by the minister.

#### Committees Estimates Hearings 2018 - To whom questions were directed or referred



- No. of govt questions referred by minister to DG or other officers
- No. of non-govt questions directed to the DG or other officers
- Total No. of questions directed to DG or other officers

- No. of non-govt questions directed to the minister
- No. of non-govt questions referred by minister to DG or other officers
- Total No. of questions referred by min. to DG or other officers

